

Introduces...

David York on Spray Drying for Formulations

Jim Bullock & David York 26th February 2016

In association with



Spray Drying and Atomisation of Formulations, 12th-14th April 2016

www.engineering.leeds.ac.uk/short-courses/particles/SprayDrying.shtml

Overview:

- 1. Why Choose Spray Drying?
- 2. Spray Drying The Basic Science
- 3. Spray Drying The Hardware
- 4. Material and Particle Engineering
- 5. Summary and Learning More

This webinar is being recorded and will be made available

The audience is muted and you may ask questions using question function in GoToWebinar

This webinar will last about 30 minutes

Your Speakers



Dr Jim Bullock iFormulate Ltd



Professor David York University of Leeds



A Little About iFormulate

A company founded in 2012 by two experienced industry professionals...

Combining diverse experiences, knowledge and wide range of contacts:

...polymers, materials science, chemistry, imaging, dyes, pigments, emulsion polymerisation, biocides, anticounterfeiting, environmental, formulation, consultancy, marketing, business development, strategy, regulatory, training, events, R&D, innovation

Complementary network of Associates

www.iformulate.biz info@iformulate.biz <u>Dr Jim Bullock</u> E: <u>jim@iformulate.biz</u> M: +44 (0)7450 436515 Dr David Calvert E: <u>david@iformulate.biz</u> M: +44 (0)7860 519582



Our Services





1. Why Choose Spray Drying?

Start with drying in general...

- usually comes at the end of a production process
- entails removal of solvent, often water
- can reduce transportation cost
- can make materials more suitable for handling
- helps avoid moisture that could lead to corrosion
- can be used to mix ingredients in solution or slurry and so make consistent products
- can increase shelf life of products



Drying and Other Things

- If the <u>only thing</u> you want to do is to dry your product then probably don't choose spray drying
- But getting a dry product is probably not the only thing you're trying to do

Some Other Things You Might Want From Drying

- A "gentle drying" process.
- Good yield and economics
- Product that flows well or product that isn't dusty
- A product with fine particles or large particles
- A product with smooth particles or rough particles
- A product with strong particles or weak particles
- Particle engineering





What Is Particle Engineering?

- Designing and creating the particles you want to have at the end of the process
- Giving the final product the desired properties
- By controlling:
 - Particle size and size distribution
 - Particle morphology
 - Surface roughness of particles
 - Mechanical strength of particles
 - Internal structure of particles



So You Want To Dry: What Choice Have You Got?

Source: http://www.solidsforum.com/Drying

Absorption Drvers Active Freeze Dryers Adsorption Dryers After Cooling Dryers Agitated Dryers Air Classifier Dryers Air Dispersion Dryers Air Dryers Air Impingement Dryers Airswept Turbo Dryers Apron Dryers Aseptic Filter Dryers Auto Drvers Automated Batch Dryers Back Mix Drvers Back Mix Feeding Dryers Back Mix Flow Fluid Bed Dr Ball Dryers Band Dryers Batch Agitated Dryers Batch Drvers Batch Rotating Dryers Batch Tray Dryers Belt Dryers Bench Top Dryers Brazing Furnaces Calciner Dryers Calciners Carousel Drvers Cascading Rotary Dryers Centrifugal Dryers Centrifugally Agitated Bed [Classifying Dryers Closed Loop Dryers

Compressed Air Dryers Conduction Dryers Conical Dryers Conical Screw Drvers Contact Fluidizer Dryers Continuous Band Drvers Continuous Dryers Continuous Flow Dryers Continuous Gravity Dryers Continuous Tray Dryers Continuous Tunnel Dryers Convection Dryers Conveyor Dryers Counter Current Dryers Counterflow Dryers Cross Flow Dryers Crystallizing Dryers Dehumidificators Dehydration Systems Deliquescent Dryers Delta Drvers Desiccant Dryers Direct Fired Dryers Direct Heated Dryers Disc Dryers Dispersion Dryers Drum Dryers Dry Roasters Drvers Drying Cabinets Drying Installations Drying Ovens Dual Plenum Dryers Dual Plenum Roasters

Dust Tight Dryers Even Flow Dryers Festoon Drvers Filter Dryers Flaker Dryers Flash Dryers Flat Bed Through Air Dryers Flotation Dryers Fluid Bed Dryers Fluidized Bed Calciners Fluidized Bed Dryers Freeze Drvers Gas Dryers Gas Tight Dryers Heat Pump Dryers Heated Dryers Heatless Dryers High Frequency Dryers High Velocity Air Impingem Highly Turbulent Bed Dryer. Hopper Dryers Horizontal Band Dryers Horizontal Paddle Dryers Impingement Dryers Impingement Ovens Indirect Heated Dryers Infrared Dryers Infrared Zone Dryers Inline Drvers Jacketed Dryers Kilns Laboratory Dryers Laboratory Spray Dryers Loop Dryers

Lyophilizers Membrane Dryers Microwave Drvers Mill Dryers Mixer Dryers Mobile Dryers Moving Bed Dryers Multi Pass Dryers Multi Stage Dryers Multi Tier Fluid Bed Dryers Multi Zoned Dryers Paddle Drvers Pan Dryers Paste Dryers Pharmaceutical Dryers Plate Dryers Plug Flow Drvers Plug Flow Fluid Bed Dryers Pneumatic Dryers Post Bake Equilibration Dry Predryers Press Dryers Pressure Swing Dryers Pulse Jet Dryers Pulverised Air Dryers Radiant Heating Dryers Rapid Dryers Refractance Window Dryer: Refractory Lined Dryers Refrigerated Air Dryers Refrigerated Dryers Regenerative Desiccant Dry Regens Ribbon Dryers

Ring Dryers Roaster Dryers Roasters Roller Drvers Rolling Bed Dryers **Rotary Calciners** Rotary Drum Dryers Rotary Dryers Roto Cone Dryers Rotor Dryers Scraped Surface Dryers Screw Dryers Second Stage Drvers Single Pass Dryers Single Stage Dryers Sludge Dryers Slurry Dryers Solids Drying Equipment Spin Dryers Spin Flash Drvers Spiral Drvers Spouted Bed Dryers Spray Dryers Stationary Bed Dryers Steam Tube Dryers Suction Drum Dryers Suction Dryers Supercritical Dryers Superheated Steam Dryers Superheated Vapor Dryers Suspension Dryers Thermal Disc Dryers Thin Film Dryers Through Air Dryers

Toasters Tornesh Dryers Tower Dryers Tray Dryers Truck Dryers Tube Bundle Dryers Tubular Dryers Tumble Dryers Tunnel Dryers Turbo Dryers Turbo Tray Dryers Twin Tower Dryers V-Cone Drvers Vacuum Band Dryers Vacuum Dryers Vertical Dryers Vertical Paddle Dryers Vertical Ribbon Dryers Vibrating Fluid Bed Dryers Vibratory Dryers

Focus on a Few Types of Dryers

Dryer Type	Advantages	Disadvantages
Tray/Shelf Dryer	Low losses, versatile, small batches, uniform heating	Slow manual load/unload. Little opportunity for particle engineering
Rotary Dryer	Can uses for pastes, wet solids	
Freeze Dryer	Good for heat sensitive materials. Porous redispersible product	Slow, complex, expensive. Limited opportunity for particle engineering
Drum Dryer	Use viscous feeds. Relatively cost- effective and simple. Rapid drying	Maintenance requirement. Control of film thickness
Microwave Dryer	Dry sensitive materials, bulk, viscous, rapid	Less suitable for larger batches. Little opportunity for particle engineering
Vacuum Dryer	Low risk of oxidation, heat damage. Small batch sizes	Less suitable for larger batches. Little opportunity for control and particle engineering
Fluid Bed Dryer	High rate if drying. Uniform drying from particle surface. Free flowing particles	Particles at least 250µm to form controllable fluid bed. Process may break down particles and form dust.
Spray Dryer		



Typical Applications of Spray Drying

Remove water from aqueous solutions or dispersions \rightarrow fine powders	 Silicates, polymers, pigments
Chemical conversion	 Conversion of sodium ortho- to tripolyphosphate (e.g. detergents)
Rapid drying of thermally sensitive materials	 Pharmaceuticals, antibiotics
Provide easily dispersible powders	• Milk, coffee
Make free flowing, consistent formulated products	 Food, drink mixes, flavourings
Make structured particles	 Porous particles: detergents, catalyst support Microencapsulates: perfumes, flavours
Increase storage stability, reduce shipping weight	 Milk, foodstuffs, enzymes
	i.



Spray Drying

Advantages:

- Very rapid drying via large surface area and good contact, high mass and heat transfer
- Single stage (semi)continuous process \rightarrow flexible and reduces handling
- Suitable if non-aqueous solvents or inert atmospheres are needed
- Heat used to vaporise solvent and not heat solid \rightarrow use for sensitive materials
- Particles are generally uniform and disperse and flow well
- High potential for particle engineering in the dryer (primary particle size and morphology, agglomeration, encapsulation)

Disadvantages:

- Large, relatively complex and expensive equipment
- Need starting material to be pumpable and atomisable suspension or solution
- Need to be able to understand and control each stage for optimum results
- What you get in the lab may look different from what you get on production scale



2. Spray Drying – The Basic Science

Spray drying is fast. Why?

- Atomisation results in much higher surface area/unit volume
- A 1m radius sphere of water has surface area 12m²
- As 200µm droplets it has 10⁴ times more surface
- Therefore dries a ten thousand times faster
- Increase in surface area so needs energy to create it
- For above example first sphere has surface energy of 0.864 J. converted to 200µm droplets you'd need 864 kJ
 - For 4 tonnes water.
- Therefore you need some energy to atomise!

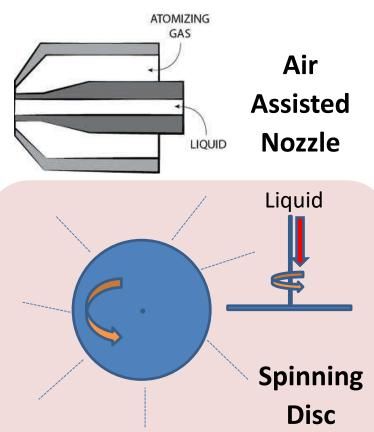


Atomisation

- Provide the energy to break liquid into small droplets
- Break liquid into thin sheets. This generates instabilities which then generate small droplets
- Most common types give a wide size distribution
 - Pressure nozzle
 - Air assisted nozzle
 - Spinning disc
- Special types give narrow size range but low throughput
 - Acoustic
 - Electrostatic



Pressure Nozzle



The Importance of Viscosity

- Viscosity has a critical influence on the ease of pumping and atomising the fluid
- However, for most liquids the viscosity changes as the shear rate increases.
- The critical viscosity is value at the shear rate of the nozzle or at edge of spinning disc
 - Usually very high, e.g 1/100000 secs
 - Ideal is shear thinning fluids
- Detergent slurries have consistency of thick porridge but are extremely shear thinning
- Nozzles need to be big enough not to block

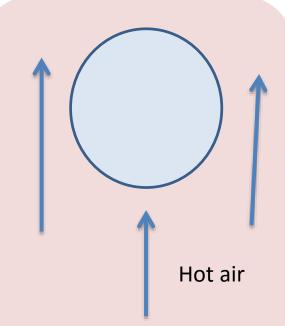






Drying and Air Humidity

- Flow rate: A function of driving force/ resistance
- Driving force: A function of moisture difference across surface of droplet
- Higher temperature means air can take more water before saturation (0.0038% at 0°C to 2.3% at 95°C)
- Once hot air is saturated no further drying can take place
- As heat is given to the droplets the air temperature goes down
- So droplet temperature rarely reaches the temperature of the inlet air whilst there is still moisture to remove
- Rate of heat going into droplets depends on temperature between drop and the air



Resistance to mass transfer:

- Surface area of droplet
- Internal diffusion to surface
- Removal by dryer air



Typical Drying Mechanism

Time



- Initially surface is saturated with solvent
- Drying takes place by diffusion of solvent across boundary layer around droplet
- Here the relative humidity is important

As time passes, surface water level decreases

- Rate of transfer of water from inside is not sufficient
- Surface starts to dry and rate decreases

Surface Crust

Diffusion Control

- For some materials evaporation starts inside granule - solvent vapour has to diffuse through droplet solid wall
- Drying rate decreases rapidly
- Droplet temperature increases as heat energy is not converted into vapour fast enough
- The material properties of the droplet are critical to this stage

Why is Droplet Size Important?

- Smaller droplet \rightarrow higher relative surface area \rightarrow faster drying
- In smaller droplets the water has less distance to travel to surface
 - Thus chance of "stage three" drying is reduced
- Large droplets fall faster so have less time for drying and have further for water to get to surface

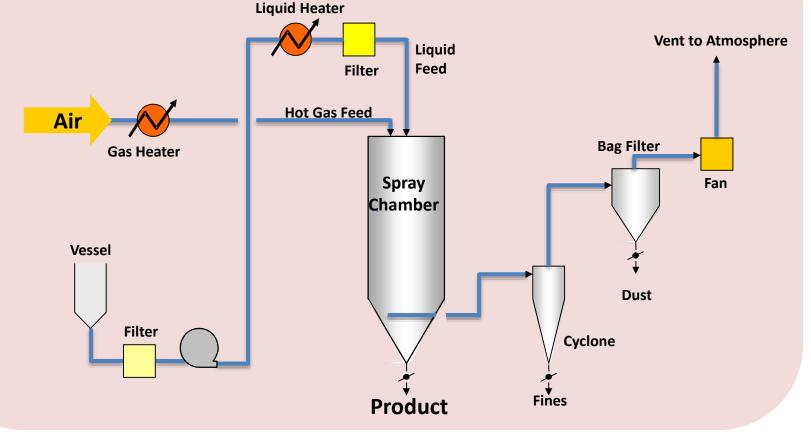


- Often large particle sizes are desirable for ease of handling, flow, dust - but drying rate may limit upper size of droplets
- Option to spray fine droplets and then agglomerate
 - Either controlled collisions inside tower or by adding fluid bed at base of tower



3. Spray Drying – The Hardware

Example: Co-current Spray Dryer System





Spray Dryer Shape and Design Options

- Choose chamber shape according to product and atomiser
- Spinning disc → "Short and fat" tower
- Spray atomisers and longer residence times \rightarrow Narrow tall tower

Co-current design: Most common

- Lower viscosity → spherical particles
- Fine powder (100-200µm). May post-agglomerate in fluid bed
- Use: Temperature sensitive solutions → Rapid drying, low times at hot/wet conditions
- Use: high water content products that have little resistance to internal diffusion

Counter-current: Slurry enters at top, hot air flows up from below


- Greatest driving force at bottom
- Often droplets agglomerate in tower → particle size 150-600µm
- Use: Detergents and slow drying slurries
- Can make low density and highly porous



4. Material and Particle Engineering


Spray drying can produce..

- Small spheres, large hollow spheres, highly agglomerated particles, fine dust, high aspect ratio particles, encapsulates, dried heat sensitive particles
- What you get depends on:
 - Material properties, formulation, water content
 - Process conditions, tower design, nozzle type
- Therefore it's best to start with the end in mind and work backwards!



Acknowledgements: Prof Geoff Lee, University of Erlangen - Leeds Spray Drying Course 2014-2016

Eudragit L100 ITRA (1:1) Ultrasonic

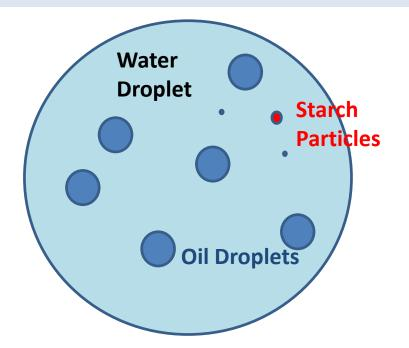


Acknowledgements: Filip van Der Gucht, ProCept -Leeds Spray Drying Course 2014-2016



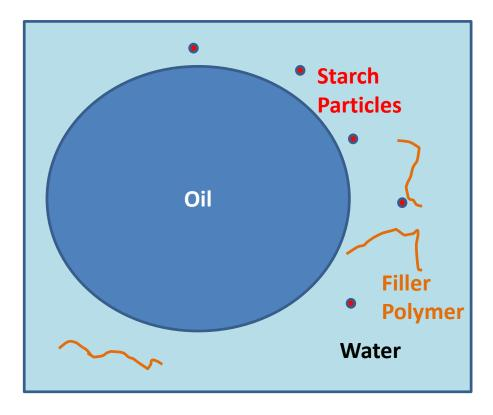
Particle Engineering: Microencapsulation

- Volatile materials can be spray dried with minimal losses
- Encapsulating a flavour oil which is insoluble in water
- Make an emulsion using high shear mixing and an emulsifier
- Include a material that changes properties on heating such as protein or starches

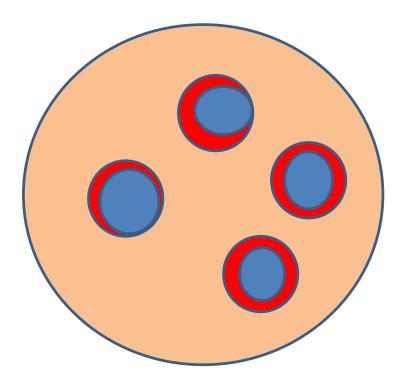




Particle Engineering: Microencapsulation



- As water dries, particles move to oil droplet
- As temperature increases, particles sinter to give solid coating



Final particle



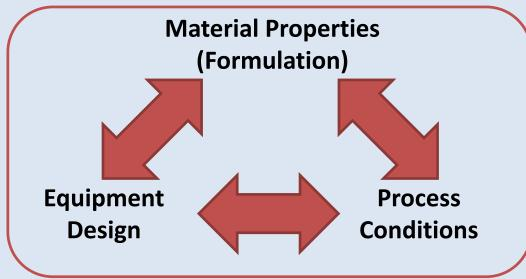
5. Spray Drying – Summary and Learning More

- Spray Drying
 - is highly flexible
 - is cost effective
 - can be used to fine tune the material and particle properties of the final product
- Industrial applications are very varied but the basic science is the same
 - Small volumes biopharma
 - Huge volumes detergents, milk powder



5. Spray Drying – Summary and Learning More

• Understanding material properties and the influence of operating parameters is critical for good applications



- Spray drying has a scientific basis
- It can be complex but it is understandable



5. Spray Drying: Learning More

Spray Drying and Atomisation of Formulations, 12th-14th April 2016

www.engineering.leeds.ac.uk/short-courses/particles/SprayDrying.shtml

Fundamental principles:

- Fluid properties, rheology and atomisation
- Influence of drying parameters on product microstructure, materials properties and quality
- The hazards of spray drying and how to ensure safe operation
- Laboratory demonstration of key steps
- Choice and design of appropriate equipment at all scales

Practical application at all scales:

- Scale-up and the possible pitfalls
- Applying principles to the manufacture of real industrial formulated products
- Case studies from different industries
- The benefits and opportunities of modelling



5. Spray Drying: Learning More

Spray Drying and Atomisation of Formulations, 12th-14th April 2016

www.engineering.leeds.ac.uk/short-courses/particles/SprayDrying.shtml

Expanded and improved - 2015 event was sold out, so book early! Webinar attendees may book with £50 discount until 4th March Speakers from Industry and Academia including:

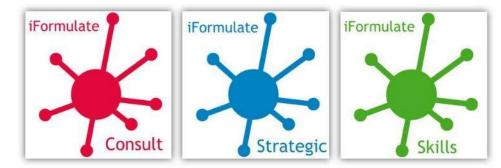


Any Questions?

- Participants remain muted
- Please use the GoToWebinar question/chat boxes
- Any follow up questions or other enquiries: info@iformulate.biz
- Participants will be sent details of how to access a recording of this webinar
- Future webinars: http://iformulate.biz/training-and-events/
- Coming up: Ink-jet Basics 14th April

In association with





W: www.iformulate.biz